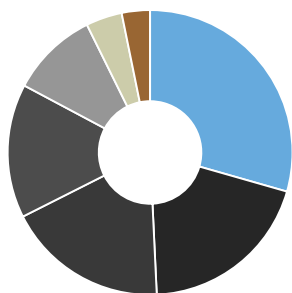


# Russell Investments Yield Opportunities Pool

April 30, 2024

## Current asset allocation<sup>1</sup>



Fund	Target
Global Equity	29.4%
Cash	19.8%
Other	18.3%
Preferred Stocks	15.2%
EMD Hard Currency	9.9%
Global Real Estate	4.1%
Global Infrastructure	3.2%
High Yield Debt	0.0%
Mortgage Prepayment Strategy	0.0%
Volatility Strategy	0.0%

<sup>1</sup> This does not include liquidity reserves managed directly by Russell Investments, which may constitute 5% or more of fund assets at any given time.

## Goal

The Fund's investment objective is to provide a high level of current income and, as a secondary objective, long-term capital growth.

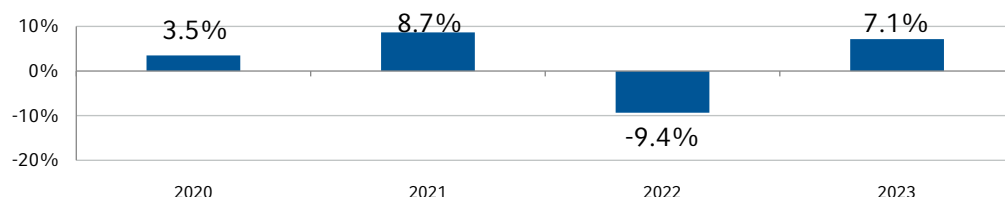
## Investment strategy

Russell Investments Yield Opportunities Pool (The Fund) invests primarily in international equity securities, North American and international fixed income securities including high yield securities, derivative instruments, such as options, futures, forward contracts and swaps, securities of investment funds, and cash and cash equivalents. The Fund may engage in physical short sales and/or borrowing for investment purposes.

## Performance review<sup>2</sup>

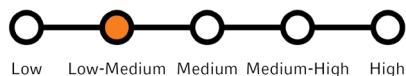
	1 month	3 months	6 months	Year to date	1 year	3 years	5 years	10 years	Since inception
Series B	-1.9%	0.6%	7.4%	0.9%	2.9%	0.5%	2.3%	-	2.5%

## Annual returns<sup>2</sup>



<sup>2</sup> All Performance shown are only for Series B and are net of fees and expenses. Annual returns are calendar year returns for the last ten years or since inception if the Fund has been offering securities by way of prospectus for more than one year but less than 10 years. Performance is annualized except for periods of less than one year.

## Risk tolerance



## Fund facts

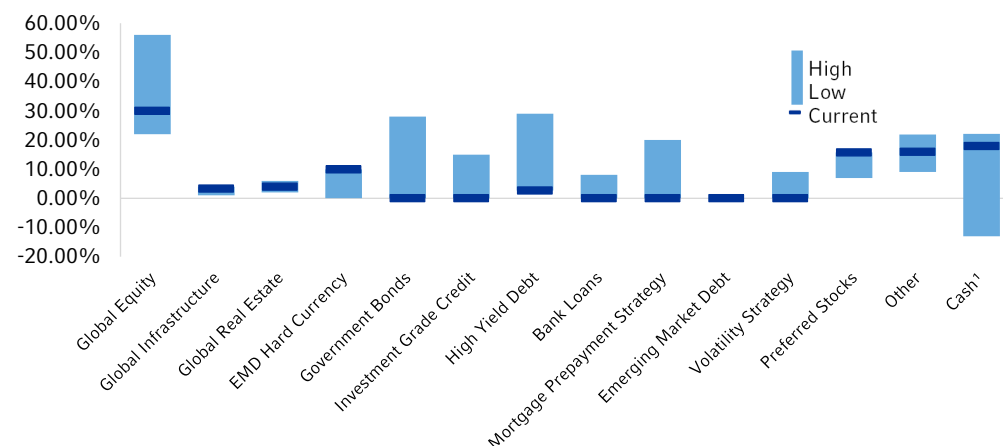
Series inception date: 03/20/2019

MER<sup>3</sup>: 2.33%

Total fund assets: \$103.32M

## Russell Investments Yield Opportunities Pool

Current vs. Historical Allocations since inception



April 30, 2024

# Russell Investments Yield Opportunities Pool

## Ten largest holdings<sup>4</sup>

Holdings	Weight
Canadian Dollar	10.5%
Summit Hotel Properties, Inc. 1.50% Feb 15/26, 1.5%, 02/15/2026	0.5%
Novo Nordisk A/S Cl. B	0.5%
SAP SE	0.5%
NextEra Energy Partners, LP 0.00% Nov 15/25, 0%, 11/15/2025	0.5%
JetBlue Airways Corporation 0.50% Apr 01/26, 0.5%, 04/01/2026	0.5%
Cracker Barrel Old Country Store, Inc. 0.63% Jun 15/26, 0.625%, 06/15/2026	0.5%
Wayfair Inc. 1.00% Aug 15/26, 1%, 08/15/2026	0.5%
Mitsubishi Estate Co., Ltd.	0.5%
Arcosa, Inc.	0.5%

<sup>4</sup> A portion of the cash held in this fund is securitized.

Global Unconstrained Bond Pool Series O is preceded by Russell Investments.

## Regional weights<sup>6</sup>

Region	Weight
United States	44.3%
Canada	14.4%
Europe	13.5%
Emerging Markets	10.2%
Japan	7.8%
United Kingdom	5.7%
Asia ex Japan	2.7%
Other	1.2%

<sup>6</sup> The "Other" component includes cash and cash equivalents, derivatives and currency. Negative figures represent short derivative positions as a result of partial hedging of interest rate risk and yield curve exposure.

## Access to leading edge investment strategies

The table below shows a selection of strategies and sub-advisers as of April 30, 2024.

FIXED INCOME	EQUITIES			REAL ASSETS	
Convertibles	Global equity	US equity	Japanese equity	Global real estate	Global infrastructure
Oaktree Capital Management, L.P.	Kopernik Global Investors LLC	Boston Partners Global Investors, Inc.	*Sompo Asset Management Co., Ltd.	RREEF America LLC	*First Sentier Investors (Australia) IM Ltd.
Emerging markets debt	European equity	Preferred securities			
Marathon Asset Management L.P.	Berenberg Asset Management LLC	Cohen & Steers Capital Management, Inc			
Russell Investments Positioning & Overlay Strategies - corporate high yield debt, currency, option writing and leverage					

Sub-advisers shown represent a selection of sub-advisers to the underlying Funds listed below. This is not an exhaustive set list of sub-advisers and strategies in the Fund

Russell Investments has the right to engage or terminate a sub-adviser at any time and without notice.

## Equity sectors<sup>5</sup>

Sectors	Weight
Information Technology	17.3%
Real Estate	11.2%
Materials	11.1%
Financials	10.5%
Industrials	10.3%
Health Care	8.8%
Consumer Staples	8.7%
Communication Services	7.8%
Utilities	5.7%
Consumer Discretionary	5.1%
Others	3.6%

<sup>5</sup> This list does not include unclassified securities and may not add to 100%.

Other includes investment vehicles not falling within one of the top nine sectors listed above.

## Fixed income sectors<sup>7, 8</sup>

Sector	Weight
Cash	31.3%
Preferred Stocks	24.1%
Emerging Markets Debt	15.7%
Other	28.9%

<sup>7</sup> Sector weights are combined fixed income sector weights.

<sup>8</sup> Some of the high yield exposure may be held in Russell Investments Positioning Strategies.

April 30, 2024

# Russell Investments Yield Opportunities Pool

## Fund Codes (FRC)

	Trust CAD	Trust USD
B (front load)	280	380
B-5	295	395
F (fee based)	680	780
F-5	685	785
O	980	N/A

For additional Series fund codes, visit [russellinvestments.com/ca/fundcodes](https://russellinvestments.com/ca/fundcodes).

<sup>3</sup> As of March 31, 2023. Management expense ratio (MER) is based on total expenses (excluding commissions and other portfolio transaction costs) for the stated period and is expressed as an annualized percentage of daily average net asset value during the period. \*Std. dev. = standard deviation. For definition of terms please visit <https://russellinvestments.com/ca/glossary-of-terms>.

## Important Information

Commissions, trailing commissions, management fees and expenses all may be associated with mutual fund investments. Please read the prospectus before investing. The indicated rates of returns are the historical annual compounded total returns including changes in unit/share value and reinvestment of all dividends or distributions and does not take into account sales, redemption, distribution or optional charges or income taxes payable by any security holder that would have reduced returns. Mutual Funds are not guaranteed, their values change frequently and past performance may not be repeated.

\*Sompo Japan Nipponkoa Asset Management Co., Ltd. was renamed Sompo Asset Management Co., Ltd. effective April 1, 2020.

\*Colonial First State Asset Management (Australia) Limited was renamed First Sentier Investors (Australia) IM Limited effective September 2019.

This fund is an alternative mutual fund and is being offered under new National Instrument 81-102 Investment Fund ("NI 81-102") rules. As such, some of the rules applicable to alternative mutual funds differ from conventional mutual funds; however, except to the extent they are given special treatment under NI 81-102, alternative mutual funds otherwise must follow the same rules as conventional mutual funds.

All rates of return shown are for periods ending April 30, 2024. Rates of return shown for less than one year are not annualized. All other data shown is as of April 30, 2024 with exception of Yield to maturity, Top 10 holdings, Regional weights and Sector weights, which are as of March 31, 2024.

As with all mutual funds, investment in this mutual fund contains risks that may make it unsuitable for investors, depending on their investment objectives and risk tolerance. If the fund does not perform as intended, an investor may experience a loss of part or all of their principal invested. Please read the prospectus of this fund for a detailed description of the risks involved in this investment. Diversification and strategic asset allocation do not assure a profit or protect against loss in declining markets.

Nothing in this publication is intended to constitute legal, tax, securities or investment advice, nor an opinion regarding the appropriateness of any investment, nor a solicitation of any type. This is a publication of Russell Investments Canada Limited and has been prepared solely for information purposes. It is made available on an "as is" basis. Russell Investments Canada Limited does not make any warranty or representation regarding the information.

Copyright © Russell Investments Canada Limited 2024. All rights reserved.

Frank Russell Company is the owner of the Russell trademarks contained in this material and all trademark rights related to the Russell trademarks, which the members of the Russell Investments group of companies are permitted to use under license from Frank Russell Company. The members of the Russell Investments group of companies are not affiliated in any manner with Frank Russell Company or any entity operating under the "FTSE RUSSELL" brand.

Russell Investments is the operating name of a group of companies under common management, including Russell Investments Canada Limited. Russell Investments' ownership is composed of a majority stake held by funds managed by TA Associates, with a significant minority stake held by funds managed by Reverence Capital Partners. Certain of Russell Investments' employees and Hamilton Lane Advisors, LLC also hold minority, non-controlling, ownership stakes.

Upon request, we will provide our publications in accessible formats in a timely manner, depending upon document specifications. Date of first publication: May, 2024